GRAND MORE Design: Estel R&D



Product: EXECUTIVE DESK WITH AND WITHOUT STORAGE UNIT

profiles which are 60 mm (2"3/8) instead of 45 mm (1"3/4)

It is the executive version of the best seller *More*. *Grand More* legs and table top are characterized by rounded

and tapered legs that lighten the table structure.



Tops: 22 mm thick, flush with structure, in White Snow laminate, sablè lacquered, veneer, ceramic, back-lacquered etched extra light glass finish or clear glass.

Rounded corners with R35.

Top profiles: top, connected to the legs, create a structure that is indipendent from the top.

Storage unit structure: wood veneer finished.

Legs: metal legs are exposy powder coated or in Luxury Metal.

ELECTRIFICATION

Cable tray: W50 cm metal net to be used with top access or cable outlet.

Adding the horizontal vertebra the desk is easily wired.

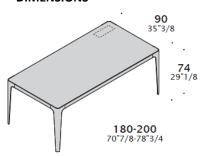
Top access: top access flip is in the same finish as the top, profile is in the same finish as the structure and the legs. Top access is NOT included in the compositions.

In the drawings, the dashed lines shows the position of the top access. Top access is not available for tops in glass.

Cable outlet; cable management tube, CPU holder.



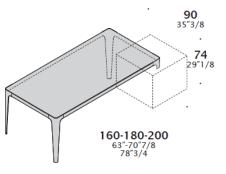
DIMENSIONS



Executive desk.

Options:

H74 + W180 + D90 H74 + W200 + D90



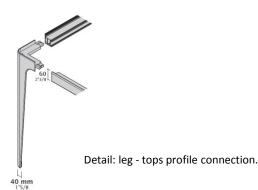
Executive desk with 60x60 storage unit.

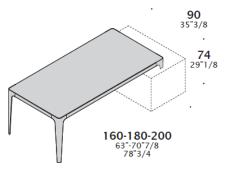
Options:

H74 + W160 + D90

H74 + W180 + D90

H74 + W200 + D90





Executive desk with W90, W145, W205 storage unit.

Options:

H74 + W160 + D90 H74 + W180 + D90

H74 + W200 + D90

ESTEL rev. 02_11/2017_The information shown in this document is based on the latest published price lists. The Company reserves the right to modify the products without prior notice. www.estel.com

GRAND MORE Design: Estel R&D

ESTEL ////

FINISHES

Tops:

White Snow Laminate.

Sable lacquered, available in different sample collection colours.

Veneer: Magnolia, White Colour Fir, Nuvola stained Oak, Natural Oak 2016, American Walnut, Eucalyptus, Wengè, Zebrano Brown, Ebano.

Ceramic: Calacatta Soft, Calacatta Glossy, Statuario Soft, Statuario Glossy, Walks 1.0 White, Walks 1.0 Gray, Le Roche Ecrù, Ardoise Ecrù, Ardoise Noir, Nero Marquinia, Le Roche Grey, Industrial Ivory, Industrial Plomb.

Back-lacquered etched glass: White, Silver, Titanio, Brown, Alfa Red.

Clear Glass.

Storage unit structure: veneer (see veneers for the top).

Top profiles/legs:

Varnished Aluminium: matt White Snow, UE White, matt Titanio, matt Carbon Glacè, glossy Alfa Red.

Luxury metal: Chromed, glossy Nickel Black, matt Bronze, matt Brass, matt Antique Brass, Pewter Quarz, Brunished Cobalt.

Types of available tops.

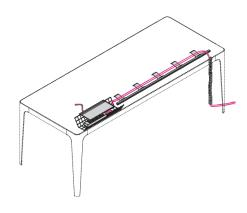


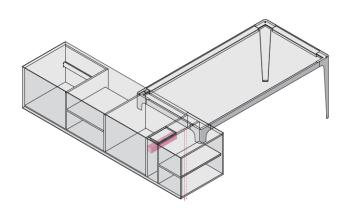






ELECTRIFICATION







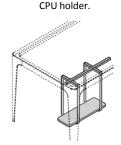
Metal net.



Cable outlet.



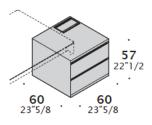




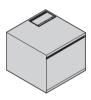


STORAGE UNITS

60x60, H57 Bases

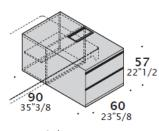


2 drawers.

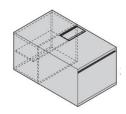


1 filing cabinet.

W90, D60, H57 Bases

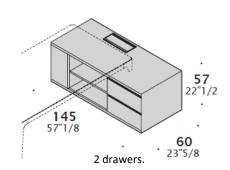


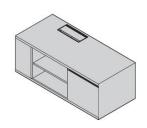
2 drawers.



1 filing cabinet.

W145, D60, H57 Bases

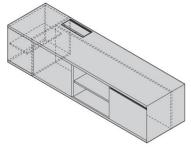




1 filing cabinet.

W205, D60 H57 Bases

205 80°3/4 2 drawers. 57 22"1/2 60 2 drawers.



1 filing cabinet.

Possibilities of composition.

